# MaxTrak<sup>™</sup>Model 180

**Technical Data Sheet** 

## NEMA 6 / IP67 Compliant Industrial Mass Flow

## Meters and Controllers For Gases

#### **Features**

- Industry's only NEMA 6/IP67 industrial MFC affords wash down protection eliminating the need for secondary enclosures
- Measure & Control gas mass flow rates up to 1000 SLPM (other Sierra mass flow meters available up to 100,000 SLPM & higher)
- Accuracy: +/-1.0% of Full Scale
- Repeatability: +/- 0.2% Full Scale ensures a stable process even under changing conditions
- Dial-A-Gas® lets you select from up to 10 gases in one instrument, creating great flexibility and reducing spares inventory
- Operation at low differential pressures possible due to powerful direct valve design
- Both digital and analog communication included
- View and change the following functions in the field via RS-232 or our unique Pilot Module:
  - Gas
  - Setpoint Value
  - Setpoint source
  - Engineering units
  - Output signal
  - Valve state
  - Full scale value
  - Password
- 316 stainless steel construction is suitable for any clean gas, even corrosives & toxics
- Single sided power (24 VDC) reduces installation cost
- Modbus RTU Digital Protocol



#### **Description**

axTrak™ is an industrial mass flow controller from the company that has been a trusted name in industrial thermal mass flow meters for decades—Sierra Instruments.

In applications where frequent wash-down / hose-down is required, such as food and beverage, chemical processing, pharmaceutical and biotech,
MaxTrak™ outperforms the competition as it conforms to the rigorous requirements of NEMA 6 and IP67.

Excellent accuracy and reliability coupled with unsurpassed instrument stability result from a patented, inherently linear design, advanced platinum sensor technology and a valve that is strong and forgiving of variations in process conditions.

Max-Trak™ measures and controls gas mass flow from 10 to 1000 SLPM, with lower flows (to 2 SLPM) and higher flows available upon request. Based upon Sierra's successful SmartTrak® line of digital instruments, MaxTrak™ also offers Dial-A-Gas® multi-gas capability, both analog and digital communication and a wide variety of field adjustable parameters.

MaxTrak™ delivers the performance, flexibility and value you expect from Sierra Instruments.



The information contained herein is subject to change without notice.



#### **Performance Specifications**

#### **Accuracy**

Standard: +/- 1.0% of full scale including linearity under calibration conditions

(+/- 2.0% of full scale for 180M from 201 to 300 slpm)

High Accuracy Calibration: +/-0.7% of reading + 0.3% of full scale at calibration conditions

#### Dial-A-Gas

+/- 1.0% of full scale in all 10 standard gases

#### Repeatability

+/- 0.2% of full scale

#### **Temperature Coefficient**

+/- 0.025% of full scale per °F (0.05% of full scale per °C), or better

#### **Pressure Coefficient**

+/- 0.01% of full scale per psi (0.15% of full scale per bar), or better

#### **Response Time**

300 millisecond time constant; 2 seconds typical to within +/-2% of final value (includes settling time). Faster or slower available upon request.

#### **Operating Specifications**

#### Gases

All clean and dry gases including corrosives; specify when ordering

The following 10 gases make up the Dial-A-Gas feature of every Max-Trak instrument; up to 9 alternate gases may be substituted.

TABLE 1: DIAL-A-GAS						
Flow Rate (slpm)	Maximum Flow Rate Standard Size(slpm)	Maximum Flow Rate High Flow Size (slpm)				
Air	300	1000				
Aragon	435	1450				
CO2	220	740				
CO	302	1000				
Methane	227	720				
Helium	420	1454				
Hydrogen	300	1000				
Oxygen	300	1000				
Nitrogen	300	1000				
Nitrous Oxide (N2O)	215	710				

#### **Mass Flow Rates**

180M Standard Size: 0-10 to 0-300 slpm full scale (as low as 0-2 slpm and as high as 0-400 slpm available upon request)

180H High Flow Size: 0-100 to 0-1000 slpm full scale

Flow range specified is for an equivalent flow of nitrogen at 760 mm Hg and  $21^{\circ}$ C ( $70^{\circ}$ F); other ranges in other units are available (e.g., nlpm, scfh, NM $^{3}$ /H, kg/H)

#### **Gas Pressure**

500 psig (34.5 barg) maximum, burst tested to 750 psig (52 barg)

#### **Operating Specifications (Continued)**

#### **Gas & Ambient Temperature**

**Gas:** 32°F to 122°F (0°C to 50°C) **Ambient:** -5 to 122°F (-20 to 50°C)

#### **Leak Integrity**

5 X 10<sup>-9</sup> atm. cc/sec of helium maximum

**Power Requirements** (ripple should not exceed 100 mV peak-to-peak)

For All Mass Flow Meters: 15-24 VDC +/- 10%, (130 mA, regulated).

For Mass Flow Controllers:

C180M: 24 VDC +/- 10%, (700 mA, regulated) C180H: 24 VDC +/- 10%, (1260 mA, regulated)

#### **Control Range For Controllers**

2 to 100% of full scale flow; automatic shut-off at 1.9%

#### **Output Signal**

#### Analog:

Linear 4 to 20 mA, 500 ohms maximum loop resistance and one of the following (user selectable):

Linear 0 to 5 VDC, 1000 ohms minimum load resistance Linear 0 to 10 VDC, 1000 ohms minimum load resistance Linear 1 to 5 VDC, 1000 ohms minimum load resistance

#### Digital:

RS-232

Remote Pilot Module Display optional Modbus RTU

#### **Command Signal**

#### Analog (choice of one, user selectable):

Linear 4–20 mA Linear 0–5 VDC Linear 0-10 VDC Linear 1-5 VDC

#### Digital:

RS-232

Pilot Module Display or RS-485 optional

#### **Physical Specifications**

Wetted Material

316 stainless steel; 416 stainless steel; Viton® "O"-rings and valve seat standard Other elastomers are available (consult factory).

## **Operating Specifications**

Pressure Drop Across a Meter

Pressure must be above the values in the table below. Note that pressure increases with flow rate.

MINIMUM DIFFERENTIAL PRESSURE FOR AIR IN PSI (MBAR), METERS						
Flow Rate (slpm)	Standard Size (M180M) 3/8 or 1/2 inch fittings	High Flow Size Small Bore (M180H) (std up to 50 slpm) 1/2 comp fittings	High Flow Size Large Bore (M180H1, H2) (std 501 to 1000 slpm) 3/4 comp fittings			
10	0.5 (34)	NA	N/A			
20	0.5 (34)	NA	N/A			
30	0.5 (34)	NA	N/A			
40	0.5 (34)	NA	N/A			
50	0.5 (34)	NA	N/A			
100	1.0 (68)	1.0 (68)	0.5 (34)			
150	2.0 (136)	1.2 (81.6)	0.5 (34)			
200	5.5 (374)	1.5 (102)	0.5 (34)			
250	N/A	1.8 (122.4)	0.5 (34)			
300	N/A	2 (136)	0.6 (408)			
350	N/A	2.5 (170)	0.7 (476)			
400	N/A	3 (204)	0.9 (612)			
450	N/A	3.5 (238)	1.1 (748)			
500	N/A	4 (272)	1.3 (884)			
750	N/A	N/A	3.0 (204)			
1000	N/A	N/A	5.0 (340)			

Differential Pressure Requirement for Controllers (lower or higher available upon request) Optimum: 30 to 60 psi (2 to 4 bar) Minimum: See chart below. Note that required pressure increases with flow rate.

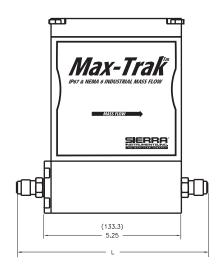
MINIMUM DIFFERENTIAL PRESSURE FOR AIR IN PSI (MBAR), CONTROLLERS						
Flow Rate (slpm)	Standard Size (C180M) 3/8 or 1/2 inch fittings	High Flow Size Small Bore (C180H) (std up to 50 slpm) 1/2 comp fittings	High Flow Size Large Bore (C180H1, H2) (std 501 to 1000 slpm) 3/4 comp fittings			
10	N/A	NA	N/A			
20	1(68)	NA	N/A			
30	1.2 (82)	NA	N/A			
40	1.6 (110)	NA	N/A			
50	2 (136)	NA	N/A			
100	5 (340)	1.5 (102)	1.0 (68)			
150	10 (680)	2 (136)	1.0 (68)			
200	15 (1020)	4.5 (306)	1.0 (68)			
250	20 (1360)	5.5 (374)	1.5 (102)			
300	25 (1700)	6.5 (442)	2.0 (136)			
350	N/A	8.5 (578)	3.0 (204)			
400	N/A	10.5 (714)	4.0 (272)			
450	N/A	13 (884)	5.0 (340)			
500	N/A	15 ( 1020)	6.0 (408)			
750	N/A	N/A	15 (1020)			
1000	N/A	N/A	20 (1360)			

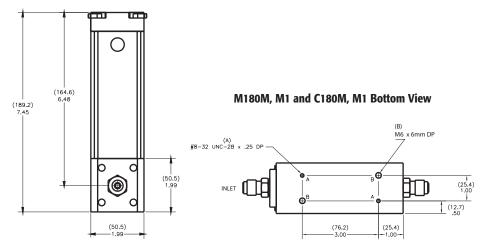
## **Physical Dimensions**

All dimensions are in inches with mm in brackets. Certified drawings are available on request.

#### M180M, M1 and C180M, M1 Front View

M180M, M1 and C180M, M1 Side View





#### **Dimension L**

Fittings		Length with fittings in inches (mm)					
	C180M/M180M	M180H	M180H1, H2	C180H	C180H1, H2		
1/8 compression	NA	NA	NA	NA	NA		
1/4 compression	7.27 (186)	NA	NA	NA	NA		
3/8 compression	7.39 (189)	NA	NA	NA	NA		
1/2 compression	7.55 (194)	8.92 (229)	NA	10.37 (266)	NA		
1/4 VCO	6.81 (175)	NA	NA	NA	NA		
1/2 VCO	7.25 (186)	8.56 (220)	NA	10.01 (267)	NA		
3/4 VCO	NA	NA	8.78 (225)	NA	11.28 (289)		
1/4 VCR	7.13 (183)	NA	NA	NA	NA		
1/2 VCR	7.43 (191)	9.00 (231)	NA	10.45 (268)	NA		
6 mm compression	7.29 (187)	NA	NA	NA	NA		
10 mm compression	7.45 (191)	NA	NA	NA	NA		
12 mm compression	7.63 (196)	8.90 (228)	NA	10.35 (265)	NA		
1/4 FNPT	7.10 (182)	NA	NA	NA	NA		
3/8 FNPT	7.25 (186)	NA	NA	NA	NA		
1/2 FNPT	NA	9.14 (234)	NA	10.59 (272)	NA		
3/4 FNPT	NA	NA	9.30 (238)	NA	11.30 (290)		
3/4 compression	NA	9.24 (237)	9.18 (235)	10.69 (274)	11.68 (300)		
1 inch compression	NA	NA	9.52 (244)	NA	12.02 (308)		

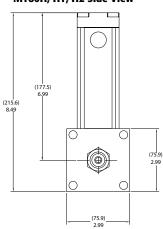
## **Physical Dimensions**

All dimensions are in inches with mm in brackets. Certified drawings are available on request.

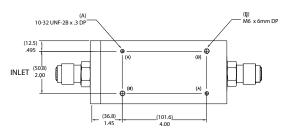
M180H, H1, H2 Front View



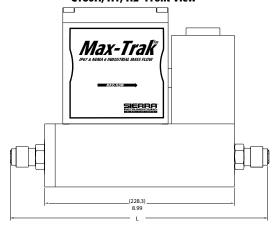
M180H, H1, H2 Side View



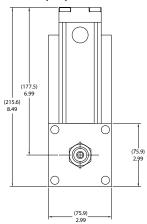
M180H, H1, H2 Bottom View



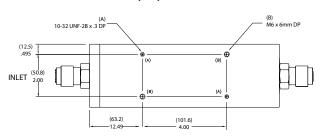
C180H, H1, H2 Front View

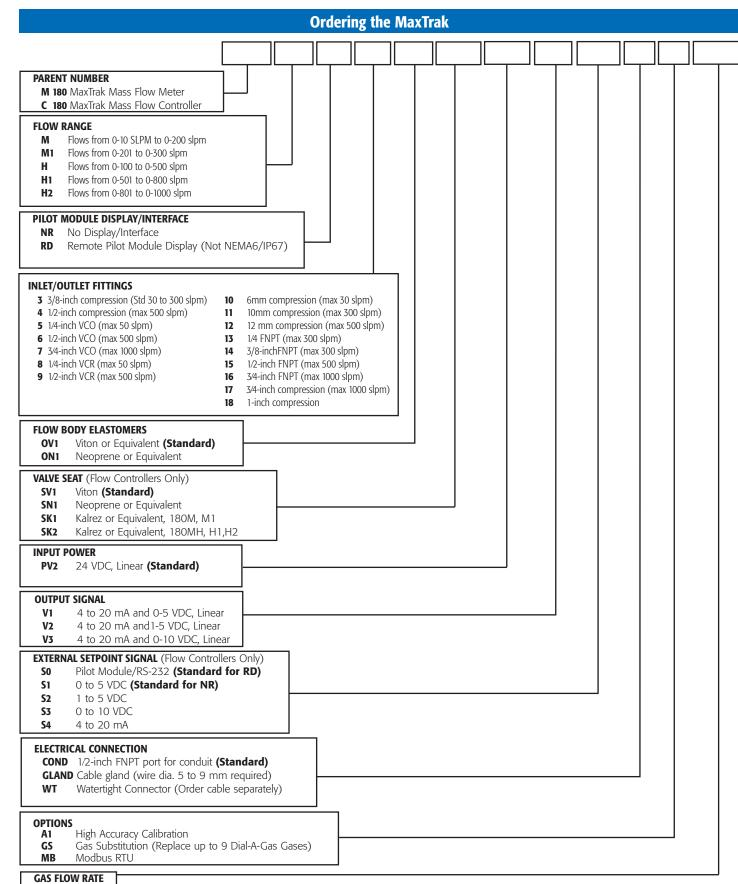


C180H, H1, H2 Side View



C180H, H1, H2 Bottom View





## FOR ACCESSORIES AND ADDITIONAL CABLES CONSULT SALESPERSON





## MicroTrak™ 101 Ultra Low Flow Mass Flow Meters & Controllers

Specifically designed for flow ranges under 4 sccm (smlm) with a minimum controllable mass flow rate of 0.1 sccm (smlm). Also get digital high performance, stainless steel construction with Dial-A-Gas® Technology & computer control.



## SmartTrak<sup>®</sup> 100 Mass Flow Meters & Controllers

Digital high performance, stainless steel with Dial-A-Gas® Technology & computer control. Flow ranges from 0 to 15 sccm to 0 to 1000 slpm.



## MaxTrak<sup>®</sup> 180 Industrial Mass Flow Meters & Controllers + Flanges

Industryís only NEMA 6/IP67 truly industrial MFC; Available as heavy industrial flanged version; Accuracy of +/- 1.0% of Full Scale and flow ranges from 0 to 10 slpm to 0 to 1000 slpm



